



Larry Hogan, Governor

Boyd K. Rutherford, Lt. Governor

Dennis R. Schrader, Secretary, Department of Health

Lisa Burgess, M.D., Acting Deputy Secretary, Behavioral Health Administration

Contact Information

Behavioral Health Administration Spring Grove Hospital Center Vocational Rehabilitation Building 55 Wade Avenue Catonsville, Maryland 21228 bha.health.Maryland.gov

The services and facilities of the Maryland Department of Health (MDH) are operated on a non-discriminatory basis. The policy prohibits discrimination on the basis of race, color, sex, or national origin and applies to the provisions of employment and granting of advantages, privileged and accommodations.

The Department, in compliance with the Americans with Disabilities Act, ensures that qualified individuals with disabilities are given opportunities to participate in and benefit from MDH services, programs, benefits, and employment opportunities



Maryland's
Adult Consumers
Rate Their Public
Behavioral Health
Services

Consumer Perception of Care Survey 2021

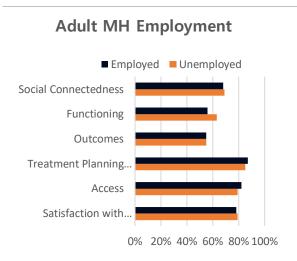
BACKGROUND

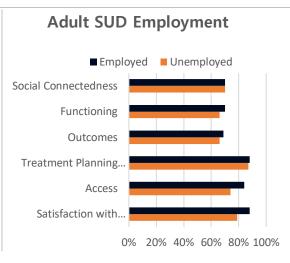
The Maryland Department of Health's (MDH) Behavioral Health Administration (BHA) conducted a statewide survey to assess satisfaction with and outcomes of services provided by Maryland's Public Behavioral Health System (PBHS). The Adult Consumer Perception of Care Survey was administered to a sample of adults who had received outpatient behavioral health treatment services between January and December 2020. A total of 376 adults receiving mental health (MH) services and 380 adults receiving substance use disorder (SUD) services participated in the survey.

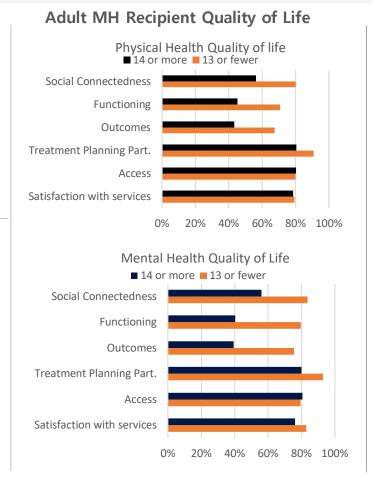
OVERVIEW

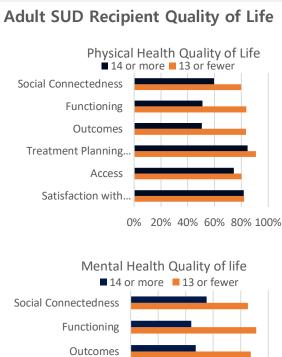
- Overall, domains that center around access and quality of care (participation in treatment planning) were given higher positive ratings than measures that center around results of care (treatment outcomes, social connectedness, and improved functioning).
- Adult mental health (MH) and substance use disorders (SUD) recipients reported least satisfaction with activities of daily living (functioning, outcomes and social connectedness)
- O Based on responses to the question "Overall, I am satisfied with the services I received" over 70% of both MH and SUD treatment recipients were satisfied with services overall (Satisfaction Domain).
- Overall, irrespective of employment status, experience of care was similar among adult mental health services recipients. Among adults with a substance use diagnosis, those who are unemployed were less likely to report satisfaction with the care they receive, access to care, treatment outcomes and functioning, while those who were employed reported higher levels of positive experiences.
- Respondents who rated their mental or physical health quality of life as poor (14 or more days of poor mental or physical health), reported lower ratings across all satisfaction domains.

Adult MH and SUD Satisfaction with Services Domain by Treatment Type Adult MH Adult SUD 86% 88% 79% 82% 80% 77% 68% 70% 58% 58% 55% Satisfaction with Treatment Outcomes **Functioning** Social Access Planning Connectedness Services Participation 0 0 0 0 0 0 0









Treatment Planning..

Satisfaction with

Access

0% 20% 40% 60% 80% 100%